Data Sheet – EIGR-C3



EIGR-C3 – Skorpion Gigabit IP Router with Cellular (Verizon)

The EIGR-C3 is a high-speed router that links cellular to 10/100/1000 Mbps Internet Protocol (IPv4) networks — passing appropriate traffic while blocking all other traffic. One network is the local-area-network (LAN); the cellular is the wide-area-network (WAN). It also has an Ethernet port that can act as the WAN if cellular access is not required. The built-in stateful firewall passes communication initiated on the LAN-side while blocking WAN-side initiated communication. With Port Address Translation (PAT), LAN-side clients can access the Internet. The EIGR-C incorporates a built-in cellular modem that works with Verizon, a real-time clock and OpenVPN client functionality compatible with Contemporary Controls' RemoteVPN subscription

EIGR-C3 Skorpion Gigabit Cellular IP Router Features...

- Web page configuration
- LTE Cellular or 10/100/1000 Mbps WAN port
- 4-port 10/100/1000 Mbps Ethernet LAN switch
- OpenVPN Client (compatible with RemoteVPN)
- OpenVPN Server (compatible with BridgeVPN)
- PAT, NAT, Port Forwarding and Port Range Forwarding
- NAT Loopback
- Remote Router Access
- Allowlist
- Stateful firewall
- DHCP client (WAN) and DHCP server (LAN)
- DIN-rail mounting
- Diagnostic LEDs
- CE Mark, RoHS, UL 508, C22.2 No. 142-M1987
- 24 VAC/VDC powered
- Operate over 0 to 60°C (EIGR-C3)
- Operates over -40 to +75°C (EIGR-C3X)

service and Self-HostedVPN solution. As a VPN server, it supports bridge mode VPN where up to 10 VPN PC clients are bridged to the EIGR-C router's LAN side, allowing the passing of multicast and broadcast messages over the VPN tunnel. The VPN interface for the clients is assigned an IP address corresponding to LAN subnet and provides the same application experience as if the client device were part of the LAN of the EIGR-C. This facilitates easier secure remote access, especially for BACnet systems, without the need to setup any BBMDs.

The EIGR-C3 operates over 0 to 60° C temperature range and the EIGR-C3X operates over -40 to $+75^{\circ}$ C range.



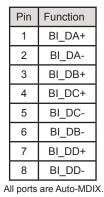
CONTEMPORARY ONTROLS

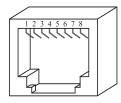
DS-EIGRC300-AA1

EIGR-C3 — Skorpion Gigabit IP Router Although the EIGR-C has many of the same features found in high-end routers, it is simpler to install and commission. Antennas A resident DHCP server on the LAN-side will provide IP for communication to addresses to LAN-side clients. Configuration is via a web browser using authentication. With a DIN-rail mounting cellular networks clip, rugged metal enclosure and the ability to be powered (sold separately) from a low-voltage AC/DC power source, the EIGR-C is ideal **SMA Connectors** for automation systems. to attach antennas Power LED Quick Disconnect 4-pin Power OK indicator **Power Connector** iiii provides connections to a **Reset Switch** DC or AC source and a connection returns the EIGR-C to its for a backup source default settings 35 mm Din-rail Clip **Built-in Ethernet Switch** for convenient control connect up to four panel installation 10/100/1000 Mbps Ethernet devices with Writable Label auto-negotiation for a helpful record of and Auto-MDIX connected IP devices **Diagnostic LEDs** nano-SIM Socket indicate the status of (pre-installed SIM) Link and Activity

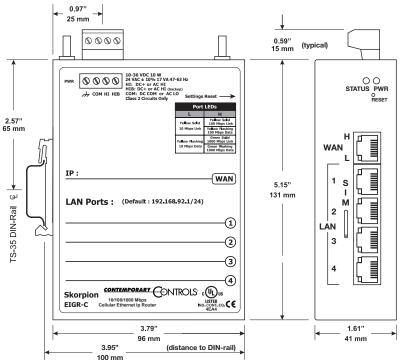
Connector Pin Assignments







Mechanical Drawing



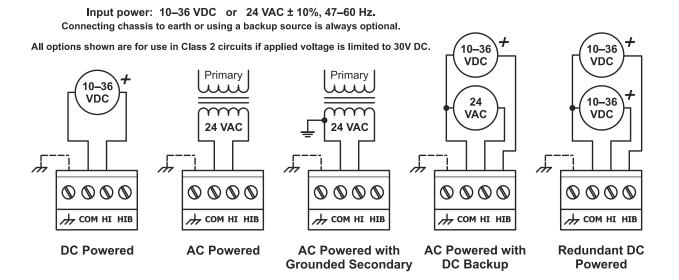


Web Page Configuration

CONTEMPORARY		Onboard Help
Setup Administration Status	Advanced Save Cha	nges
Skorpion EIGR GigE Router Automation Firewall/Router		About This Page Use the setup page to perform basic IP settings for the WAN and LAN interfaces - such as IP address, subnet mask, etc. Connection Type is used to specify how your EIGR connects to the WAN: Cellular, DHCP, Static IP, PPPoE, or PPTP. Select Cellular to use the built-in cellular modem and input the correct APN value. If you select DHCP, the WAN side of the EIGR will have its IP
Connection Type Cellular APN: vzwinternet Username: Password:		address, subnet mask and gateway address set by a DHCP server that is directly or indirectly connected to the WAN port. If no DHCP server is available, static entry values can be entered by selecting connection type <i>Static IP. PPPoE</i> is normally used by DSL modems. <i>PPTP</i> (Point-to-Point Tunneling Protocol) is used by some providers for Internet Access. The Router IP address is the IP
Optional Settings (required by some ISPs) Host Name: Domain Name: MTU: O Enable O Disable Size: 1500		address which you can use to configure the EIGR. This will also be the gateway address used by IP devices connected to the LAN ports of the EIGR. The LAN Setup can be used to enable the DHCP server for the LAN side along with the starting DHCP address, the number of DHCP clients and the lease time (in
LAN Setup Router IP Local IP Address: 192 . 168 . 92 Subnet Mask: 255.255.255.0 •	. 1	minutes). More Information Need Support? Our staff of engineers is available to address any issues you may be
Network Address Server Settings (DHCP) Local DHCP Server: O Enable Disable	92 . 100	having. Please visit our website for more information.
Connection Type Static IP ▼ 4) IP Address: 10 0 0 100 Subnet Mask: 255.0.0 ▼ 10 100 100 Subnet Mask: 255.0.0 ▼ 0 0 1 1tes (0 means Default Galeway: 10 0 0 0 1 1 Static DNS 1: 0 0 0 0 0 0 Static DNS 2: 0 0 0 0 0 0 Optional Settings (required by some ISPs) Host Name:	Port Forwarding Current Entries: No. WAN IP Port TCP/UDP LAN IP Add 1 8000 Both 192168.92.	ress LAN IP Port Enabled NAT
Router Access Local Router Access Username: Password: Firewall Confirm Password: Firewall Status: Remote Router Access Administration Port. 8080 Enable:	NAT VAN IP Address 129 250 35 123 TO 19 100 TO 100 TO 100 TO 100 TO 100 TO 100 TO	LAN IP Address Enabled 2 168 1 119 V

Power Considerations

Applied voltage must be in the specified range and deliver a current commensurate with pow consumption. The recommended size for solid power conductors is 16–20 AWG; and for stranded conductors use 16–18 AWG. Zero volts (COM) is isolated from chassis (earth). Input connections are reverse-polarity protected.

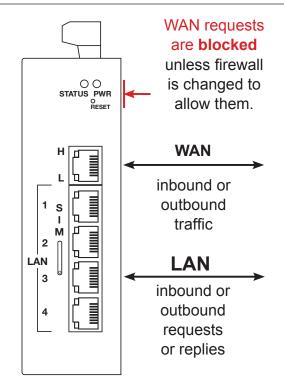


Stateful Firewall — Promotes Secure Communication

The lower part of the router connects the LAN side (the local-areanetwork). The upper part connects the WAN side (wide-area-network). A firewall (which can be disabled by the user) separates the two parts.

A firewall controls the passing of messages from one side of a router to the other. A *stateful firewall* acts on the structure of the message and who is initiating and who is responding.

Originating requests from the LAN side and corresponding responses from the WAN side **pass through** the firewall. But traffic originating from the WAN side is **blocked** from the LAN side **unless** the firewall is adjusted to allow it. This protects the LAN side from unauthorised WAN access.



Specifications

Power Requirements	10–36 VDC ±10% 10 W or 24 VAC ±10% 17 VA 47–63 Hz	
Operating Temperature	0 to 60°C (EIGR-C3)	
	-40 to +75°C (EIGR-C3X)	
Storage Temperature	–40 to +85°C	
Relative Humidity	10–95%, non-condensing	
Protection	IP30	
Mounting	TS-35 DIN-rail	
Ethernet Communications	IEEE 802.3 10/100/1000 Mbps data rate 10BASE-T, 100BASE-TX and 1000BASE-T 100 m (max) CAT5e cable length	
Cellular	LTE CAT 1, Verizon Certified, Bands B4 and B13 Antennas* - Main and Receive Diversity SIM Size - nano-SIM/4FF (pre-installed) FCC ID: 2AU57EIGR-C3	
LEDs	PWRGreen = Power OKSTATUSGreen = Boot up completeHGreen = 1000 Mbps communication established Yellow = 100 Mbps communication established Flash = ActivityLYellow = 10 Mbps	
Regulatory Compliance	Flash = Activity CE Mark; CFR 47, Part 15 Class A; RoHS; UL 508; C22.2 No. 142-M1987	

Ordering Information

Model RoHS EIGR-C3 EIGR-C3X Description

Skorpion GigE IP Router with Cellular (Verizon) 0 to 60°C Skorpion GigE IP Router with Cellular (Verizon) –40 to +75°C

* Antennas sold separately

United States

Contemporary Control Systems, Inc.

Tel: +1 630 963 7070 Fax:+1 630 963 0109

info@ccontrols.com

China Contemporary Controls (Suzhou) Co. Ltd

Tel: +86 512 68095866 Fax: +86 512 68093760

info@ccontrols.com.cn

United Kingdom Contemporary Controls Ltd

Tel: +44 (0)24 7641 3786 Fax:+44 (0)24 7641 3923

ccl.info@ccontrols.com

Germany

Contemporary Controls GmbH

Tel: +49 341 520359 0 Fax: +49 341 520359 16

ccg.info@ccontrols.com

www.ccontrols.com