Data Sheet – BASpiAO2



BASpi AO2 – 12-point BACnet/IP Sedona Expansion Board

The BASpi I/O board is a 12-point BAS expansion board for Raspberry Pi. The I/O board, plus the firmware files provided by Contemporary Controls turn your Raspberry Pi into a BACnet-networked, Sedona-programmable controller with 6 Universal Inputs, 4 Relay Outputs, and 2 Analog Outputs. All 12 physical I/O points, in addition to 24 Virtual Points are served up over BACnet/IP using Ethernet or Wi-Fi. BASpi is web page configurable over Ethernet or


Wi-Fi connections. The Sedona Application Editor (SAE) is offered as part of the free BAScontrol Toolset. This programming tool is used to create control applications by linking graphical components on a wiresheet. In addition to SAE, BASemulator gives you BASpi software emulation for PC and BASbackup allows you to backup and restore your entire BASpi project to a zip file.

Versatile Control Device

- BACnet/IP Server 12 physical points and 24 virtual points
- BACnet/IP over Ethernet or Wi-Fi
- Resident Sedona Virtual Machine (SVM)
- Graphically programmable with free Sedona Application Editor
- · Email alarms/notifications triggered by Sedona logic
- Weekly schedule with exceptions/holidays
- Free project backup and restore utility BASbackup and free software emulator for PC - BASemulator
- Web page configurable with a common web browser over Ethernet or Wi-Fi (2.4GHz 802.11b/g/n)
- NTP server or manually-settable clock

Flexible Input/Output — 12-points of physical I/O

- Six configurable Universal Inputs:Analog Input (0-10V), Binary Input, Resistance, Thermistor (10KT2, 10KT3, 20K), Pulse Input max (40Hz)
- Four Relay Outputs (2A max current)
- Two Analog Outputs (0-10V 4 mA max, 10-bit resolution)
- 24 Virtual Points used to read or write data to/from wiresheet by a BACnet client/supervisor station
- 48 Web Components allow live monitoring and forcing of wiresheet points from the BASpi's web page









Data Sheet - BASpiAO2

BASpi I/O board is compatible with Raspberry Pi 3 or 4 and requires a Raspbian with Desktop installation, as well as firmware files provided by Contemporary Controls. The firmware will only run if the BASpi-IO board hardware is installed on the Raspberry Pi. There are two installation options for the BASpi I/O board firmware:


 The entire Raspbian image (Raspbian with Desktop + BASpi firmware files) provided by Contemporary Controls as a download. All you would need to do is download it from www.baspi.io, write it to an 8GB or larger SD card, and power it up. The BASpi stand-alone firmware files can be downloaded and copied to a USB drive, transferred, and installed onto your existing Raspbian system.

BASpi-IO is supported by the free BAScontrol Toolset including Sedona Application Editor used to create graphical wire sheet programs for sequence of operation, BASbackup project archiving and restore utility, and BASemulator which provides BASpi emulation on your PC.. All BASpi downloads can be freely accessed at www.baspi.io

BASpi – Overview

The BASpi IO board utilizes the powerful 64-bit CPU in the Raspberry Pi as well as its Ethernet and Wi-Fi adapters for network connectivity. The board is powered through the 10-pin header which mates with the Raspberry Pi GPIO Header pins 1 through 10. By operating at the BACnet/ IP level, the BASpi can share the same Ethernet or Wi-Fi network with BACnet supervisory controllers and operator workstations. The BASpi's Sedona Virtual Machine can be accessed over wired Ethernet IP connection, or wirelessly over Wi-Fi. The BACnet server can be operational on one physical layer at a time only, either wired over Ethernet, or wireless over Wi-Fi. You can select which layer you want BACnet /IP to be served on from System Configuration page (WIRED or WIRELESS). The unit can be configured for a fixed IP address or can operate as a DHCP client receiving its IP address from a DHCP server. An NTP or manuallyconfigurable clock allows for creating a local schedule. The weekly schedule is web page configurable and allows for entry of special event/holiday schedule exceptions. A schedule Sedona component is used to trigger logic. The BASpi can send email alarms/notifications. Email alarms are web page configurable and allow for multiple point or wire sheet values to be included in the sent email. Emails can be sent to multiple recipients. An email Sedona component is used to trigger the alarms/notifications. Universal input channels are set for 0-10V input by default. Channel configuration is accomplished using the web page and setting the channel type using a 3-pin jumper. Type II and type III 10 k Ω thermistor curves and a 20 k Ω thermistor curve are resident in the unit. Pulse inputs with or without pull up are supported at up to 40Hz. Contact closure inputs require a voltage-free source.





Six input channels can be configured — all discoverable as BACnet objects.

- Analog inputs: 0–10 VDC, (+/- 1% precision)
- Temperature inputs: Type II or Type III 10 k Ω thermistors; 20 k Ω thermistor
- Resistance inputs range of: 1 k Ω to 100 k Ω
- Pulse input: accommodates active or passive sources (40 Hz max)
- · Binary Input: voltage-free contact closure

BASpi Software Tools

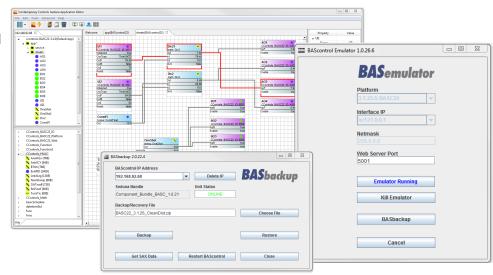
The BAScontrol Toolset is offered as a free download. A link to obtain the free toolset is available at www.baspi. io. Refer to the Quick Start Guide for more information on getting started with the toolset. For complete details on Sedona operation and components see the Sedona Open Control Reference Manual at: https://www.ccontrols.com/tech/sedona.htm

The BAScontrol Toolset consists of:

Sedona Application Editor (SAE) – used to connect to Sedona devices, write/edit graphical Sedona wiresheet control applications and saving local wiresheet application (SAX file) copies to a Windows PC/laptop.

BASemulator – is a software emulator for the BAScontrol series which runs on Windows. This controller emulator allows you to write your Sedona wiresheet application and fully configure all parameters such as I/O Channel configuration,

BACnet settings, and Network settings before deploying onto real controllers. **BASbackup** – allows you to backup and restore Sedona wiresheet applications and/or complete device configuration between real controllers or emulated controllers (using BASemulator). In addition, it allows you to create a transferrable backup file which can be used to clone controllers or reproduce controllers with slightly altered settings.



Configuring the Universal Inputs

The BASpi is web page configurable over wired Ethernet IP connection, or wirelessly over Wi-Fi. The web page allows for easy configuration, live monitoring, and forcing of physical points, virtual points, and web components. All points are accessible from the BASpi web page, BACnet /IP clients, and the Sedona wiresheet.

The BASpi universal inputs can be configured for several different channel types. There are two circuits on the six Universal Inputs which are jumper-selectable (UI config diagram). **RES** circuit utilizes a pull-up and the **0-10** does not. Depending on your input type, select pull up or no pull up for each channel by moving the jumpers accordingly.


First configure the jumper on the board:

 For resistance or thermistor inputs and binary or pulse inputs which require a pull up, set the config jumper to "RES" After configuring the jumper, select an appropriate channel type from the web page:

- Therm 10KT2
- Therm 10KT3
- Therm 20K
- Resistance
- Binary Input
- Pulse Input
- 2. For analog, pulse, and binary input (which do not require pull up), set the config jumper to "0-10"

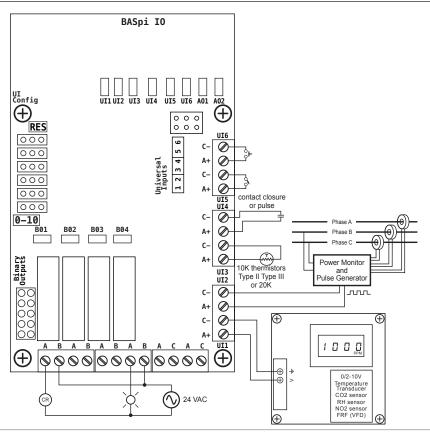
After configuring the jumper, select an appropriate channel type from the web page:

- Analog Input
- Binary Input
- Pulse Input



(see next section - Web page configuration for more web page detail).

BASpi Wiring Diagram





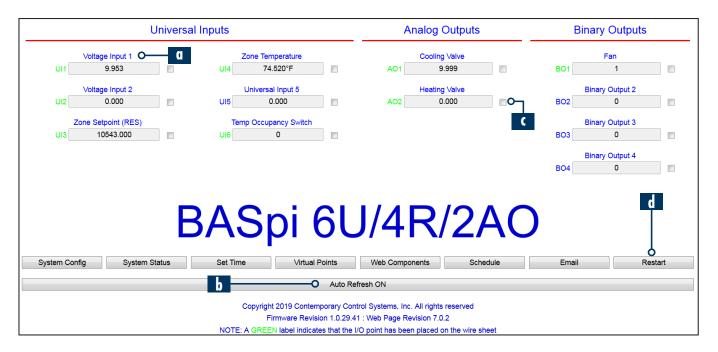
Web Page Configuration - Main Page and System Configuration

The BASpi is web page configurable over wired 10/100Mbps IP Ethernet connection, or wirelessly over Wi-Fi (2.4GHz 802.11b/g/n). The web page allows for easy system and channel configuration, live monitoring, and forcing of physical points, virtual points, and web components. Initially, the BASpi can be accessed over Ehternet cable at its default IP address of 192.168.92.68 with a subnet mask of 255.255.255.0 or it can be accessed internally

(from the Raspberry Pi web browser itself) at its local host address of 127.0.0.1.

The web page requires login authentication:

user name: admin password: admin



The main web page provides an overview of all real points plus access to other web pages. To configure a point, click on the point name (a) and a configuration page will appear. To observe the updated data for each point, click Auto Refresh button to ON (b). Point values can be temporarily forced by checking the box adjacent to the point

(c), entering a value into the point's text box and clicking outside the box. The value will remain forced until the box is unchecked or the unit power cycled. Care must be exercised when forcing values into points. The BASpi unit can be restarted using the Restart Controller button (d).

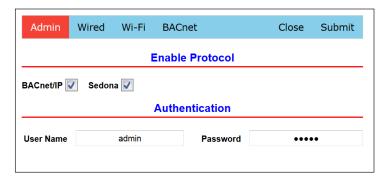
Data Sheet - BASpiAO2

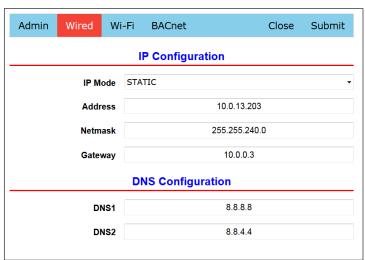
System Configuration page allows you to easily set up the Ethernet and Wi-Fi network adapters, BACnet server configuration, and credentials authorization. Changes to this page will not take effect until the device has been rebooted.

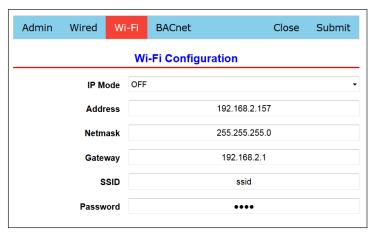
The BASpi can operate on both network adapters concurrently with the exception of the BACnet server which will only operate on the selected adapter. The IP settings can be changed to the desired values. Either DHCP or a static IP address can be selected. If a static address is desired, enter the value along with the network mask and gateway address. If domain address is required, enter in the Primary and Secondary DNS addresses.

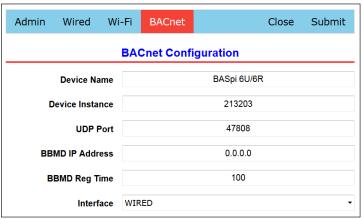
BACnet device data must be entered when using BACnet. Make sure the Device Instance (0-65536) is unique over the complete BACnet Internetwork. Device Object Name is the name which BACnet clients will see when the BASpi is discovered and/or trended into the BACnet client database. The BACnet UDP port is set to 47808 as a decimal value, also equivalent to BAC0 in hexadecimal by default. This UDP port number is used by BACnet clients when doing a discovery of the BACnet network. This port number can be changed as long as it is the same in both the client and server BACnet devices. BBMD feature requires a BACnet router with BBMD capability.

Either BACnet or Sedona protocols or both can be selected. BACnet checkmark enables the BACnet /IP server and the Sedona checkmark enables the Sedona Virtual Machine. Once satisfied with System Configuration, click Submit, then Close, and Restart Controller for changes to be applied on next bootup of BASpi.











Web Page Configuration - Channel, Time and Web Components

Channel Configuration

After you have configured the 3-position jumper on the BASpi board, you can select the channel type for each of the six channels from the web page. For resistance or thermistor inputs and binary or pulse inputs with pull up, set the config jumper to "RES". After configuring the jumper, select an appropriate channel type from the web page:

- Therm 10KT2
- Therm 10KT3
- Therm 20K
- Resistance
- Binary Input
- Pulse Input

For analog, pulse, and binary input (without pull up), set the config jumper to "0-10"

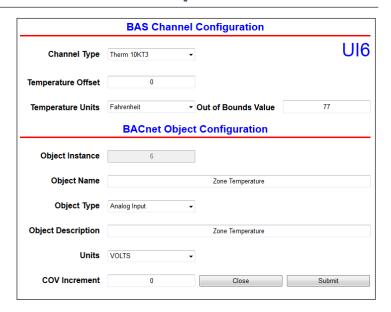
After configuring the jumper, select an appropriate channel type from the web page:

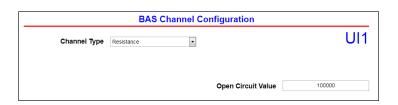
- Analog Input
- Binary Input
- Pulse Input

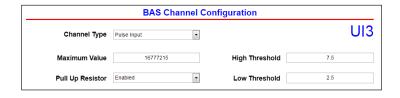
BACnet channel configuration allows you to specify how the point is served to BACnet clients. Object Name is the name the channel will appear as when discovered by a BACnet client. Object Description allows you to give more information about the point. Units parameter allows you to specify the units for the channel value. COV Increment is the change-of-value increment used by BACnet clients which support this service. COV only reports changes in value instead of continuously serving the point. You do not need to set up COV unless the BACnet client you are using supports this service.

Some channel configuration options allow for additional settings.

- The Thermistor curves allow for positive or negative offset adjustment.
- Resistance channel types allow to specify an open circuit value.
- Pulse input channel types allow for Maximum Value of pulses counted (max setting by default), as well as High and Low thresholds for active inputs.







Data Sheet - BASpiAO2

Time Configuration

Time and date can be set manually or automatically with the help of an NTP server if access to the Internet is possible over Ethernet or Wi-Fi. Daylight Savings Time can be enabled and configured accordingly. If accessing an NTP server using domain names, make sure the DNS servers are specified in the System Configuration screen.

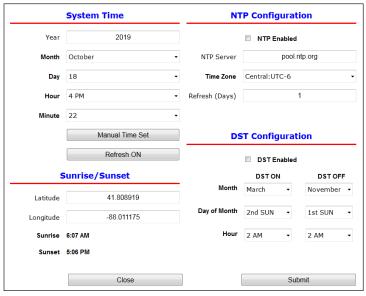
Setting the correct geolocation allows the Sunrise Sedona component to calculate minutes to sunrise/sunset.

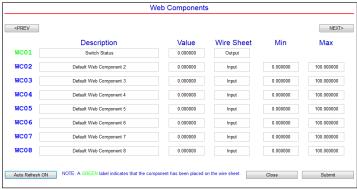
Web Components Configuration

Web Components allow you to read/write Sedona logic data from the BASpi web page. These points are served up to the BASpi's web page. You can configure up to 48 web components. These components provide a means to write and read data to and from Sedona wire sheets without the need of a Sedona Editor tool. A web component configured as a wire sheet input can have its input range restricted to minimum and maximum values eliminating the need to add limit detection within the wire sheet logic. Web components are ideal for simplified control logic configuration. Web Components are not served up over BACnet.

Virtual Points Configuration

Virtual Points allow you to read/write Sedona logic data from a BACnet client. These points are served up over BACnet. You may use a tool such as the free BDT (BACnet Discovery Tool) from Contemporary Controls to discover, read and write points on the BASpi. The Virtual points web page is accessible from the main page by clicking the "Virtual Points" button. Virtual Points can be configured and forced in the same manner as the physical IO channels. All 24 Virtual Points are served up over BACnet.





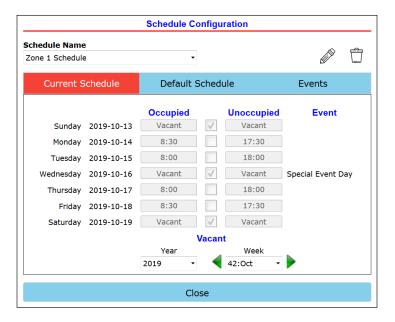




Schedule Configuration

The weekly schedule is web page configurable and allows for entry of special event/holiday schedule exceptions. A schedule Sedona component is used to trigger logic. Default schedule tab displays the default weekly schedule for weeks with no special events/holidays. The Events tab allows entry of special event/holiday schedule exceptions.

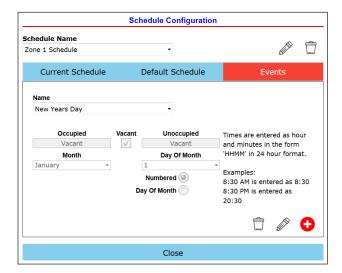
The Current Schedule tab shows the current schedule with any special events/holidays for that week. A Sedona schedule component is used to trigger control logic.

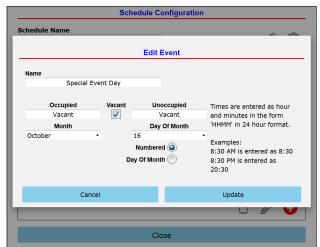


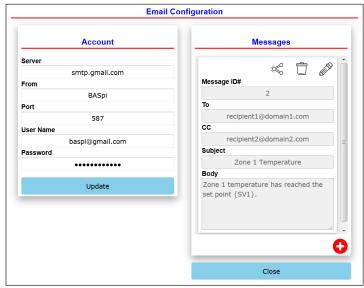
Email Configuration

Email alarms are web page configurable and allow for multiple point or wire sheet values to be included in the sent email. Emails can be sent to multiple recipients. An email Sedona component is used to trigger the alarms/notifications.







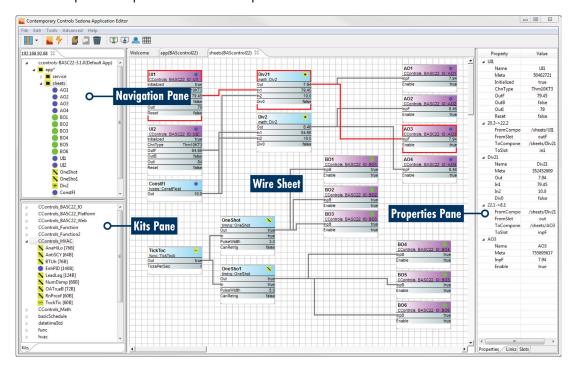




Powered by a Sedona Virtual Machine — for Implementing Control

The BASpi incorporates Sedona Virtual Machine (SVM) open source technology, originally developed by Tridium. Using tools such as the free Sedona Application Editor, or Tridium established tools such as Niagara Workbench AX, the user can develop a control application using powerful dragand-drop visual programming methodology. Once developed, the program remains stored in the BASpi and executes by way of the SVM. The application can run standalone in the BASpi, or it can interact with a program in a supervisory BACnet controller over Ethernet or Wi-Fi. The number of potential applications is unlimited. The BASpi includes Tridium's Sedona 1.2 kits of components — and Contemporary Controls' enhanced product-specific and non-product-specific kits. The BASpi

IO Kit components provide 12 physical points, 24 BACnet Virtual Points, and 4 Universal Counters. BASpi Web Kit has 48 components which share data with web pages. Input web components receive data from hosted web pages. Output web components send data to hosted web pages. The Contemporary Controls' Function, Function2, HVAC, and Math kits provide additional components for increased flexibility. A set of kits is pre-installed on the BASpi. In order to install additional compatible kits, use the Kit Manager in Sedona Application Editor (SAE). For complete details on Sedona Framework, SAE, and Sedona component functionality refer to the Sedona Open Control Reference Manual.



Contemporary Controls' Developed Sedona Components

BASpi I/O Kit BASpi platform specific components	UI1 – UI6 BO1 – BO4 AO1 - AO2 ScanTim Sunrise UC1 – UC4 VT01 – VT24	Universal input – binary, analog voltage, thermistor, resistance or pulse input Binary output – binary output point Analog output - analog output point Scan time monitor – records the min, max and average scan times Calculates minutes to sunrise/sunset based on configured geolocation Universal counters – up/down counters Virtual points – share wire sheet data with BACnet/IP clients
BASpi Web Kit BASpi platform specific components	WC01 – WC48	Web components – share wire sheet data with the BASpi web pages
Contemporary Controls Email Kit Common to Sedona 1.2 compliant controllers with web page support for e-mail alarms	Email	Email - triggered by binary wire sheet logic to send a specified alarm/notification with point values
Contemporary Controls Schedule Kit Common to Sedona 1.2 compliant controllers with web page support for scheduling	Sched	Schedule - binary trigger for wire sheet logic based on web page configured weekly schedule with exceptions
Contemporary Controls Function Kit Common to Sedona 1.2 compliant controllers	Cand2 Cand4 Cand6 Cand8 Cmt Cor2 Cor4 Cor6 Cor8 CtoF Dff FtoC HLpre PsychrE PsychrS SCLatch	Two-input Boolean product – two-input AND/NAND gate with complementary outputs Four-input Boolean product – six-input AND/NAND gate with complementary outputs Six-input Boolean product – six-input AND/NAND gate with complementary outputs Eight-input Boolean product – eight-input AND/NAND gate with complementary outputs Comment – comment field up to 64 characters Two-input Boolean sum – two-input OR/NOR gate with complementary outputs Four-input Boolean sum – four-input OR/NOR gate with complementary outputs Six-input Boolean sum – six-input OR/NOR gate with complementary outputs Eight-input Boolean sum – eight-input OR/NOR gate with complementary outputs °C to °F – Celsius to Fahrenheit Temperature Conversion "D" Flip-Flop – D-style Edge-triggered Single-bit Storage °F to °C – Fahrenheit to Celsius Temperature Conversion High – Low Preset – defined logical true and false states Psychrometric Calculator – English Units Psychrometric Calculator – SI Units Set/Clear Latch – single-bit level-triggered single-bit data storage
Contemporary Controls Function 2 Kit Common to Sedona 1.2 compliant controllers	ASWC ASW4C BSWC ISWC CmprC MAXE	Analog switch — selection between two float variables Analog switch — selection between four floats Boolean Switch — selection between two Boolean variables Integer switch — selection between two integer variables Comparison math — comparison (<=>) of two floats Max Enumeration – maximum integer valve from weighted inputs
Contemporary Controls HVAC Kit Common to Sedona 1.2 compliant controllers	AnaHiLo AntiSCY BTUh EnhPID LeadLag NumDamp OATrueB RnProof TockTic	Initiate an alarm or event for an analog point, or limit the output range of an analog point Protect mechanical equipment from running for too short of a time or restarting without a sufficient delay Calculate the amount of heating or cooling of water that is occurring by Monitor the temperature differential across a piece of equipment and the flow rate in BTU per hour Enhanced PID Loop Controller - if Enable slot becomes false, proportional control ceases and the internal timers and accumulators for integral and derivative action are cleared Monitors and controls up to four devices (usually pumps) dedicated to one critical process Functions as a digital filter to dampen the volatility of an input signal by creating an output version of the input signal but with modifications to the signal's rate-of change and amplitude change Makes a dynamic calculation of the percentage opening of an outside air damper One device (pump or motor) is commanded on and proven to be on otherwise a failure is noted Active counter with clock frequency set in steps per second
Contemporary Controls Math Kit Common to Sedona 1.2 compliant controllers	Add Div Mul Sub	Add the values of two input slots Divide the values of two input slots Multiply the values of two input slots Subtract the values of two input slots



Tridium's Sedona 1.2 Components

The HVAC Group operations that facilitate control	LSeq ReheatSeq Reset Tstat	
The Scheduling Group scheduling operations based upon time of day	DailySc DailyS1 DateTime	Daily Schedule Boolean — two-period Boolean scheduler Daily Schedule Float — two-period float scheduler Time of Day — time, day, month, year
The Function Group convenient functions for developing control schemes	Ramp SRLatch	Comparison math — comparison (<=>) of two floats Integer counter — up/down counter with integer output Pulse frequency — calculates the input pulse frequency Hysteresis — setting on/off trip points to an input variable IRamp — generates a repeating triangular wave with an integer output Limiter — Restricts output within upper and lower bounds Linearize — piecewise linearization of a float LP — proportional, integral, derivative (PID) loop controller Ramp — generates a repeating triangular or sawtooth wave with a float output Set/Reset Latch — single-bit data storage Ticking clock — an astable oscillator used as a time base Float counter — up/down counter with float output
The Priority Group prioritizing actions of Boolean, Float and Integer variables	PrioritizedBool PrioritizedFloat PrioritizedInt	Prioritized boolean output — highest of sixteen inputs Prioritized float output — highest of sixteen inputs Prioritized integer output — highest of sixteen inputs
The Types Group variable types and conversion between types	ConstFloat ConstInt F2B F2I I2F L2F WriteBool	Binary to float encoder — 16-bit binary to float conversion Boolean constant — a predefined Boolean value Float constant — a predefined float variable Integer constant — a predefined integer variable Float to binary decoder — float to 16-bit binary conversion Float to integer — float to integer conversion Integer to float — integer to float conversion Long to float — long integer to float conversion Write Boolean — setting a writable Boolean value Write rloat — setting a writable float value Write integer — setting an integer value
The Logic Group logical operations using Boolean variables	ADemux2 And2 And4 ASW ASW4 B2P BSW Demux12B4 ISW Not Or2 Or4 Xor	Analog Demux — Single-input, two-output analog de-multiplexer Two-input Boolean product — two-input AND gate Four-input Boolean product — four-input AND gate Analog switch — selection between two float variables Analog switch — selection between four floats Binary to pulse — simple mono-stable oscillator (single-shot) Boolean switch — selection between two Boolean variables Four-output Demux — integer to Boolean de-multiplexer Integer switch — selection between two integer variables Not — inverts the state of a Boolean Two-input Boolean sum — two-input OR gate Four-input Boolean sum — four-input OR gate Two-input exclusive Boolean sum — two-input XOR gate
The Timing Group time-based components	DlyOff DlyOn OneShot Timer	On delay timer — time delay from an "false" to "true" transition of the input Single Shot — provides an adjustable pulse width to an input transition
The Math Group math-based components	Div2 FloatOffset Max Min MinMax Mul2 Mul4 Neg Round Sub2 Sub4	Two-input addition — results in the addition of two floats Four-input addition — results in the addition of four floats Average of 10 — sums the last ten floats while dividing by ten thereby providing a running average Average of N — sums the last N floats while dividing by N thereby providing a running average Divide two — results in the division of two float variables Float offset — float shifted by a fixed amount Maximum selector — selects the greater of two inputs Minimum selector — selects the lesser of two inputs Min/Max detector — records both the maximum and minimum values of a float Multiply two — results in the multiplication of two floats Multiply four — results in the multiplication of four floats Negate — changes the sign of a float Round — rounds a float to the nearest N places Subtract two — results in the subtraction of two floats Subtract four — results in the subtraction of four floats Time average — average value of float over time



BACnet Protocol Implementation Conformance (PIC) Statement



BASpi-IO

BACnet/IP Sedona Field Controller



Vendor Name: Conte Product Name: BASp	PI-IO6U6R and BASPI-IO6U4F Firmware Revision: 1 ant 12-point field controller or nnex L): B-OWS) BC) Controller (B-AAC) J Block Supported (Annex K erty – B DM-DDB erty – B DM-DDB opertyMultiple – B DM-DCC DTValue – B DM-TS-E ages Window Size: ges Window Size:	.0.31 BACnet F remote I/O that allo	ation Specific Controller Sensor (B-SS)	r (B-ASC) Binding – B Binding – B cation Control – B
Product Name: BASp Product Model Number: BASP Applications Software Version: 1.2.28 Product Description: BACnet/IP complia BACnet Standardized Device Profile (Ar BACnet Operator Workstation (I) BACnet Building Controller (B-E) BACnet Advanced Application (Controller BaCnet Advanced Application (Controller BaCnet Advanced Application (Controller BaCnet Interoperability Building DS-RP-B Data Sharing — ReadProp DS-RPM-B Data Sharing — ReadProp DS-RPM-B Data Sharing — Change (Controller Bacher) DS-COV-B Data Sharing — Change (Controller Bacher) Able to transmit segmented messar Able to transmit segmented messar Able to receive segmented messar Analog Input Analog Value	pi-IO PI-IO6U6R and BASPI-IO6U4F Firmware Revision: 1 ant 12-point field controller or nnex L): B-OWS) BC) Controller (B-AAC) J Block Supported (Annex K erty – B DM-DDB erty – B DM-DDB opertyMultiple – B DM-DCO DTValue – B DM-TS-E ages Window Size: ges Window Size:	.0.31 BACnet F remote I/O that allo	ws a direct connection to lation Specific Controller Sensor (B-SS) Actuator (B-SA) ment — Dynamic Device Ement — Dynamic Object Ement — Device Communic	r (B-ASC) Binding – B Binding – B cation Control – B
Product Model Number: BASF Applications Software Version: 1.2.28 Product Description: BACnet/IP complie BACnet Standardized Device Profile (Ar BACnet Operator Workstation (I) BACnet Building Controller (B-E) BACnet Advanced Application (C) List all BACnet Interoperability Building DS-RP-B Data Sharing — ReadProp DS-WP-B Data Sharing — WriteProp DS-RPM-B Data Sharing — ReadPro DS-COV-B Data Sharing — Change(C) Segmentation Capability: Able to transmit segmented messal Able to receive segmented messal Standard Object Types Supported: Object Type Supported Analog Input Analog Value	PI-IO6U6R and BASPI-IO6U4F Firmware Revision: 1 ant 12-point field controller or nnex L): B-OWS) BC) Controller (B-AAC) J Block Supported (Annex K erty – B DM-DDB erty – B DM-DDB opertyMultiple – B DM-DCC DTValue – B DM-TS-E ages Window Size: ges Window Size:	.0.31 BACnet F remote I/O that allo	ws a direct connection to lation Specific Controller Sensor (B-SS) Actuator (B-SA) ment — Dynamic Device Ement — Dynamic Object Ement — Device Communic	r (B-ASC) Binding – B Binding – B Sation Control – B
Product Model Number: BASE Applications Software Version: 1.2.28 Product Description: BACnet/IP complia BACnet Standardized Device Profile (Ar BACnet Operator Workstation (I) BACnet Building Controller (B-E) BACnet Advanced Application (I) List all BACnet Interoperability Building DS-RP-B Data Sharing — ReadProp DS-WP-B Data Sharing — WriteProp DS-RPM-B Data Sharing — Change(I) DS-COV-B Data Sharing — Change(I) Able to transmit segmented messar Able to receive segmented messar Standard Object Types Supported: Object Type Supported Analog Input Analog Value	PI-IO6U6R and BASPI-IO6U4F Firmware Revision: 1 ant 12-point field controller or nnex L): B-OWS) BC) Controller (B-AAC) J Block Supported (Annex K erty – B DM-DDB erty – B DM-DDB opertyMultiple – B DM-DCC DTValue – B DM-TS-E ages Window Size: ges Window Size:	.0.31 BACnet F remote I/O that allo	ws a direct connection to lation Specific Controller Sensor (B-SS) Actuator (B-SA) ment — Dynamic Device Ement — Dynamic Object Ement — Device Communic	r (B-ASC) Binding – B Binding – B Sation Control – B
ACnet Standardized Device Profile (Ar BACnet Operator Workstation (I) BACnet Building Controller (B-E) BACnet Building Controller (B-E) BACnet Advanced Application (I) ist all BACnet Interoperability Building DS-RP-B Data Sharing — ReadProp DS-WP-B Data Sharing — WriteProp DS-RPM-B Data Sharing — Change(I) BACNET BOATA Sharing — Change(I) BADE TOWNED BOATA SHARING — Change(II) Able to transmit segmented messal Able to receive segmented messal Change Supported Analog Input Analog Value	ant 12-point field controller or nnex L): B-OWS) BC) Controller (B-AAC) J Block Supported (Annex K erty – B DM-DDB erty – B DM-DOB ppertyMultiple – B DM-DCC DfValue – B DM-TS-E ages Window Size: ges Window Size:	BACnet Applic BACnet Smart BACnet Smart BACnet Smart BACnet Smart BE Device Manager Be Device Manager Be Device Manager	ws a direct connection to lation Specific Controller Sensor (B-SS) Actuator (B-SA) ment — Dynamic Device Ement — Dynamic Object Ement — Device Communic	r (B-ASC) Binding – B Binding – B Sation Control – B
ACnet Standardized Device Profile (Ar BACnet Operator Workstation (I) BACnet Building Controller (B-E) BACnet Building Controller (B-E) BACnet Advanced Application (I) Stall BACnet Interoperability Building DS-RP-B Data Sharing — ReadPropt DS-WP-B Data Sharing — WritePropt DS-RPM-B Data Sharing — Change(I) S-RPM-B Data Sharing — Change(I) S-RPM-B Data Sharing — Change(I) S-RPM-B Data Sharing — Change(II) S-RPM-B Data Sharing — Change(III) Able to transmit segmented messales and III) Able to receive segmented messales and III Object Types Supported Analog Input Analog Value	ant 12-point field controller or nnex L): B-OWS) BC) Controller (B-AAC) J Block Supported (Annex K erty – B DM-DDB erty – B DM-DOB ppertyMultiple – B DM-DCC DfValue – B DM-TS-E ages Window Size: ges Window Size:	BACnet Applic BACnet Smart BACnet Smart BACnet Smart BACnet Smart BE Device Manager Be Device Manager Be Device Manager	ws a direct connection to lation Specific Controller Sensor (B-SS) Actuator (B-SA) ment — Dynamic Device Ement — Dynamic Object Ement — Device Communic	r (B-ASC) Binding – B Binding – B Sation Control – B
ACnet Standardized Device Profile (Ar BACnet Operator Workstation (I) BACnet Building Controller (B-E) BACnet Advanced Application (I) Stall BACnet Interoperability Building DS-RP-B Data Sharing — ReadProp DS-WP-B Data Sharing — WriteProp DS-RPM-B Data Sharing — Change(I) CS-COV-B Data Sharing — Change(I) Able to transmit segmented messal Able to receive segmented messal Cobject Types Supported Analog Input Analog Value	nnex L): B-OWS) BC) Controller (B-AAC) Block Supported (Annex K erty – B DM-DDB erty – B DM-DOB ppertyMultiple – B DM-DCC DfValue – B DM-TS-E ages Window Size: ges Window Size:	BACnet Applic BACnet Smart BACnet Smart BACnet Smart :	ation Specific Controller Sensor (B-SS) Actuator (B-SA) ment — Dynamic Device E ment — Dynamic Object E ment — Device Communic	r (B-ASC) Binding – B Binding – B Sation Control – B
DS-RP-B Data Sharing — ReadPropt DS-WP-B Data Sharing — WritePropt DS-RPM-B Data Sharing — ReadPropt DS-COV-B Data Sharing — Change Cegmentation Capability: Able to transmit segmented messation Able to receive segmented messation and Object Types Supported: Object Type Supported Analog Input Analog Value	erty – B DM-DDB erty – B DM-DOB pertyMultiple – B DM-DCC DfValue – B DM-TS-E ages Window Size: ges Window Size:	-B Device Manager -B Device Manager -B Device Manager	ment — Dynamic Object B ment — Device Communic	Binding – B cation Control – B
Able to transmit segmented messa Able to receive segmented messa Standard Object Types Supported: Object Type Supported Analog Input Analog Value	ges Window Size:			
Object Type Supported Analog Input Analog Value				
Analog Input Analog Value				
Analog Value	Can Be Created	Dynamically	Can Be Deleted Dy No	ynamically
	No			
	No		No No	
		No		
Binary Output	No		No	
Binary Value	No		No	
Device No optional properties are supported.	No		No	
ata Link Layer Options: ☐ BACnet IP, (Annex J) ☐ BACnet IP, (Annex J), Foreign De ☐ ISO 8802-3, Ethernet (Clause 7) ☐ ANSI/ATA 878.1, EIA-485 ARCNE ☐ MS/TP master (Clause 9), baud ra evice Address Binding: Is static device binding supported? (T devices.) ☐ Yes ☐ No	ET (Clause 8), baud rate(s): tte(s):	☐ Point-To-Poin☐ Point-To-Poin☐ LonTalk, (Cla☐ Other:	(Clause 9), baud rate(s): nt, EIA 232 (Clause 10), b nt, modem, (Clause 10), b ause 11), medium:	aud rate(s):
Networking Options: Router, Clause 6 – List all routing Annex H, BACnet Tunnelling Rout BACnet/IP Broadcast Managemer Does the BBMD support registra	ter over IP nt Device (BBMD)		tc.	
	ter sets does not imply that the BM™/Microsoft™ DBCS SO 10646 (UCS-4)	ey can all be suppo ISO 88	59-1	
f this product is a communication gate No gateway support.	way, describe the types of n	on-BACnet equipr	ment/network(s) that the	gateway support



Specifications

Universal Inputs

Configured As Characteristics

0-10 VDC (+/- 1% precision) **Analog input**

Input impedance 1 M Ω on voltage

Type II 10 kΩ thermistors: -10° to $+190^{\circ}$ F (-23.3° to $+87.8^{\circ}$ C) Temperature input

Type III 10 k Ω thermistors: -15° to +200 °F (-26.1° to +93.3°C)

20 kΩ thermistors: 15° to 215° F (-9° to +101° C)

Contact closure input Excitation current 0.5 mA. Open circuit voltage 10 VDC.

Sensing threshold 3 VDC (low) and 7 VDC (high). Response time 20 ms.

0–10 VDC for active output devices Pulse input

0–10 VDC for passive devices (configured for internal pull-up resistor)

40 Hz maximum input frequency with 50% duty cycle.

Web page adjustable high and low thresholds.

1 kΩ -100 kΩ range Resistance

Binary Outputs

Binary output Normally open relay contacts. 30VAC/VDC 2A max

Excitation current 1.2 mA. Open circuit voltage 12 VDC

Sensing threshold 3 VDC (low) and 7 VDC (high). Response time 20 ms

Analog Outputs

Analog output 0-10 VDC, 10-bit resolution, 4 mA maximum

micro SD card (pSLC industrial grade cards recommended for maximum **Storage**

system stability

Ethernet/Wi-Fi **Functional**

Protocols supported BACnet/IP, Sedona SOX, HTTP, SMTP (BASpi firmware)

Electrical

Input

Voltage 5 VDC

Power 4 W (with all IO, BASpi firmware, and both networks adapters engaged)

Ordering Information

Model **Description**

BASPI-IO6U4R2A Raspberry Pi Daughterboard 6UI/4 Relay/2 Analog Out

United States

Contemporary Control

Systems, Inc. 2431 Curtiss Street

info@ccontrols.com

Downers Grove, IL 60515 USA

Contemporary Controls

(Suzhou) Co. Ltd 19F, Metropolitan Towers, No.199 Shishan Road,

Suzhou New District, 215009

China

Tel: +86 512 68095866 Tel: +1 630 963 7070 Fax:+1 630 963 0109 Fax: +86 512 68093760

info@ccontrols.com.cn

United Kingdom

Contemporary Controls Ltd

14 Bow Court Fletchworth Gate Coventry CV5 6SP **United Kingdom**

Tel: +44 (0)24 7641 3786 Fax:+44 (0)24 7641 3923

info@ccontrols.co.uk

Germany

Contemporary Controls GmbH

Fuggerstraße 1 B 04158 Leipzig Germany

Tel: +49 341 520359 0 Fax: +49 341 520359 16

info@ccontrols.de

www.ccontrols.com

